



Introduction

Danfoss Turbocor is the leader in the oil-free centrifugal compressor industry due to their innovative magnetic bearing technology. In 2015, they are launching a new compressor model with a larger rotor which will be manufactured by a third party company. The focus of this project is testing the magnetic portion of the rotor as a means of quality control. This will be done by designing a test fixture that can rotate the rotor inside the stator and measure the back electromotive force generated.

Design Constraints


- Minimum rotation speed of rotor: **1000 RPM**
- Must overcome magnetic force during insertion (Approximately 80 lbs)
- Rotor must be centered and axially aligned within stator with less than **0.5 mm tolerance** from the centerline

Test Fixture Components

Motor Assembly and Drive

- Marathon Electric AC motor selected
 - 2 HP, 1800 RPM
 - 0.875 inch shank
- External bearing supports shank
- Nylon rotor connection connects motor shank to rotor
- Speed controlled by Variable Frequency Drive (VFD)

Live Center Assembly



Live center assembly



Variable Frequency Drive


- simplify manufacturing
- clamps

Ball Screw & Linear Guides

VTT Rotor: Back EMF Test Fixture

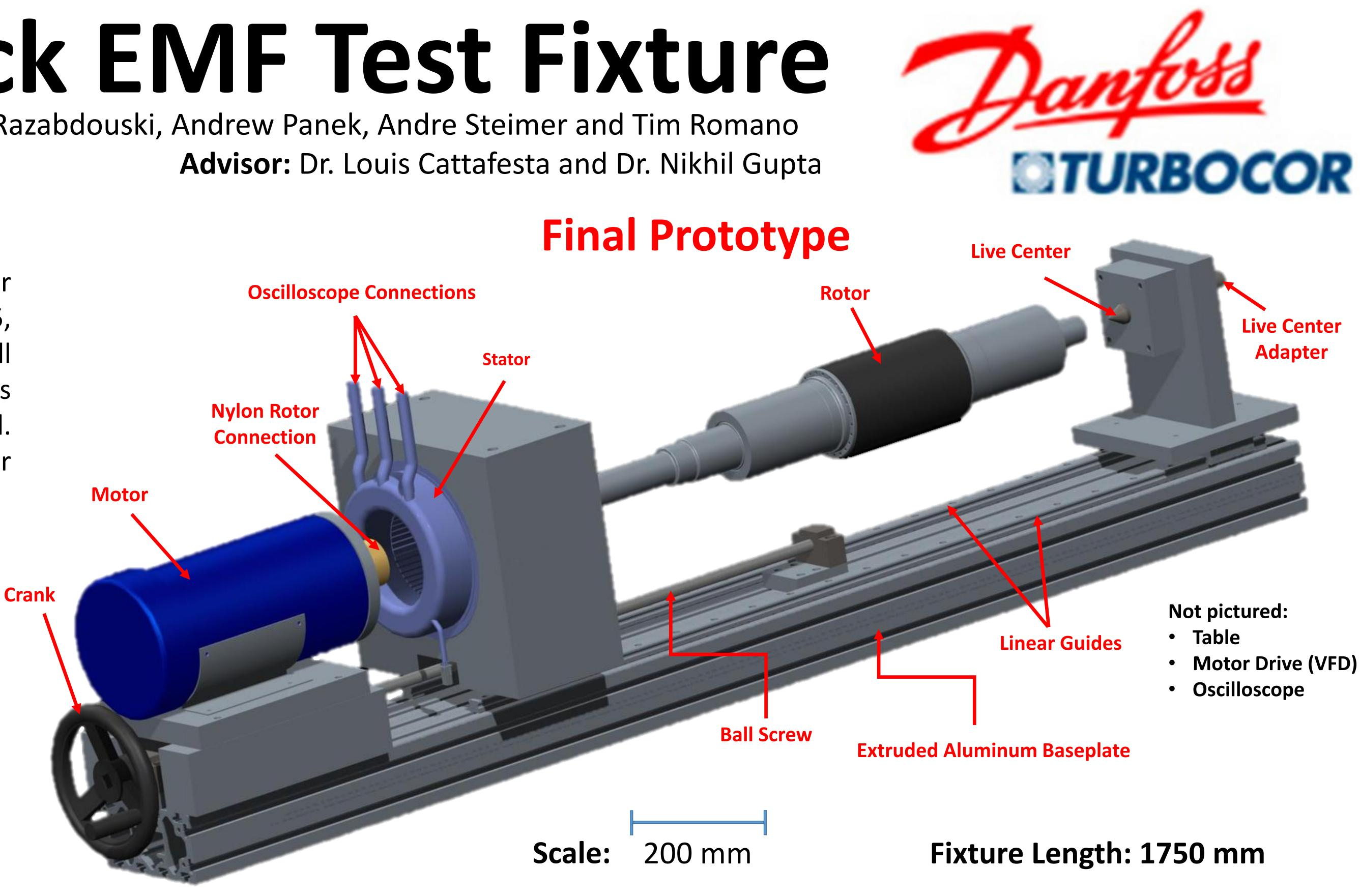
Team Members: Russell Hamerski, Thomas Razabdouski, Andrew Panek, Andre Steimer and Tim Romano **Sponsor:** Danfoss Turbocor, Brandon Pritchard **Advisor:** Dr. Louis Cattafesta and Dr. Nikhil Gupta






• Live center specifications: Rated for 5500 RPM, 660 pound load capability • Tapered end fit to adapter to • Assembly rides on linear guides • Locked into place with linear guide

• Ball screw dynamic load rating – 1150 pounds, static load rating – 2370 pounds • Linear guides 1240 mm long with guides two blocks each • Linear guides rated for 115 ft-lb static moment (FOS = 1.6)




Design Solution



Ball screw and linear guides mid-assembly

• Rotor locked into place between live center and motor, live center keeps rotor centered and allows rotation • Stator contained in aluminum stator housing and moved into place with ball screw controlled via crank • Live center and stator housing ride on heavy load linear guides which reduces friction and aids in alignment • AC Motor with VFD used to rotate rotor within the stator



Picture of assembled test fixture

Future Work

• Test fixture to be implemented on Turbocor's manufacturing line Ball screw rotation can be automated using second motor system